

2011

# **Coolant Nozzles**

MAXIMIZING MACHINE TOOL PRODUCTIVITY



# **QPM Products** Corporation

#2 - 740 Fairweather Road, Vernon, B.C. Canada V1T 8T9 Phone: 1 800 711-9933 Fax: 1 800 211-3366 (250) 549-2320 (250) 549-2460 email: sales@qpmproducts.com • website: www.gpmproducts.com



## **Coolant Delivery Solutions to Solve Your Production** Headaches

Did you ever feel that the coolant system on your machine tools was added as an afterthought? Do you constantly have to improvise and modify nozzles just to get coolant to the tool tip? Are you afraid to run your machines unattended in case a coolant nozzle vibrates out of position and starts a "tool meltdown"? Does coolant seem to be spraying everywhere except where it's supposed to be spraying? Do you constantly stop production to adjust coolant lines?

If you answered yes to any of these questions then you're certainly not alone. It seems that almost every manufacturer faces these problems on a regular basis. Most CNC machine tools have a coolant delivery system designed to handle a limited range of applications. In the real world however, your setups can be extremely varied and are only limited by your imagination, so you need lots of options for getting coolant to the cutting edge. No single nozzle will work well for all applications.

That's why we've engineered a wide range of coolant nozzle products to fit your machines. They are designed to meet the varied needs of manufacturers just like you. If you don't see something in this catalog that will work for you, call us and we'll work with you to solve your problem!

#### **Choosing the Right Nozzle**

Coolant performs several functions in the machining process, including lubrication, heat dissipation, corrosion prevention, chip control and dust suppression. Properly applied, it can help you achieve better tool life, higher production rates, better finishes and improved accuracy. Improperly applied, it can actually be detrimental to the machining process.

The nozzle plays a critical role in the proper application of coolant. It must accurately direct an adequate flow with sufficient velocity directly at the tool/workpiece interface, and must resist vibration, swarf and inertial forces that could knock it out of alignment. All **QPM** nozzles are easy to aim, yet are rigid and compact to ensure reliable production.

The type of nozzle you choose will depend on your application and the type of coolant ports on your machine. Select the type of nozzle that fits your machine's coolant ports and that is rated for your operating pressure. If you are not sure what pressure your coolant pump produces, it is often helpful to "tee in" a pressure gage near the pump outlet. Most people are surprised to find their pump puts out far less pressure than they thought.

#### **Orifice Diameter**

Choose an orifice size that matches your pump's capacity. If the orifice is too big, the pressure will drop off with a resultant drop in coolant velocity. If too small, an inadequate amount of coolant will reach the tooltip.

To calculate the average coolant exit velocity (important in some grinding operations where it is often desirable to match or exceed the peripheral velocity of the wheel), refer to the formula on page 3. Choose an orifice size that produces sufficient backpressure to achieve the desired velocity. Refer to the table below for information regarding flow rates of various orifice sizes at different pressures.

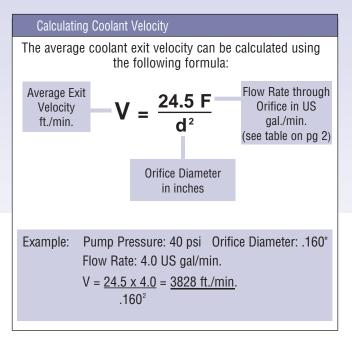
Table 1.     Typical Nozzle Performance Data														
ORIFICE	FLOW RATE (US gal./min.)													
DIAMETER (inches)	5 psi	10 psi	20 psi	30 psi	40 psi	60 psi	80 psi	100 psi	150 psi	200 psi	300 psi	500 psi	1000 psi	1500 psi
.040	.07	.10	.14	.17	.20	.26	.31	.35	.41	.46	.61	.88	1.2	1.4
.062	.19	.25	.37	.44	.51	.62	.73	.80	1.0	1.2	1.5	2.1	3.0	3.8
.086	.36	.51	.72	.85	1.0	1.2	1.5	1.7	2.0	2.3	2.8	3.7	5.2	6.3
.110	.64	.90	1.4	1.6	1.8	2.2	2.5	3.1	3.6	4.1	5.2	6.5	8.9	10.9
.160	1.4	2.0	2.8	3.5	4.0	4.8	5.6	6.2	7.6	9.1	10.8	14.0	19.8	24.3
.220	2.5	3.7	5.2	6.7	7.8	9.3	10.6	11.8	14.4	16.5	19.6	25.2	35.5	43.5
Note	: Flow Ra	tes are ba	sed on wa	ater at 68º	F (20⁰C).	Actual re	sults will	vary with	fluid type	extensio	n length ai	nd aiming	angle.	

## **Nozzle Extensions**

Choose a nozzle extension that suits your application. Short projections are more compact and are less likely to be knocked out of position by swarf or vibration, while longer extensions are easier to aim, produce a more laminar flow and shoot farther. Some experimentation will be required to achieve the optimum setup.

#### **A Word About Pumps**

The most common coolant pump on CNC machine tools is a single-stage centrifugal pump. They are normally designed to move high volumes of water at low pressures (typically 3 - 20 psi). Multi-stage centrifugal pumps are capable of higher pressures (typically 20 - 200 psi) while still producing high flow rates. Positive displacement pumps are used for very high pressure applications (up to 2000 psi) and are generally used with small diameter orifices due to their lower flow rates. Contact us if you have any questions regarding pumps or pump manufacturers.





**Contents** 

FOR THREADED PORTS

FOR COPPER TIUBE

MODULAR Hose

FOR BALL-TYPE PORTS

FOR PRESS-FIT PORTS

ACCESSORIES

Back to Table of Contents

FITS NPT & BSPT THREADS RATED To 150 PSI (10 BAR)

You can choose the orifice size and extension to suit your application!

# **DIMENSIONS IN INCHES (except as noted)**

Part No.	Thread Size "E"	Orifice Dia. "d"	Extension "L"	A	В	C	F	Pkg Qty
TJ01605	1/16 NPT/BSPT	.086	.25	.69	.5	.44	.31	5
TJ01610	1/16 NPT/BSPT	.086	.50	.69	.5	.44	.31	5
TJ01615	1/16 NPT/BSPT	.086	1.25	.69	.5	.44	.31	5
TJ01620	1/16 NPT/BSPT	.11	0	.69	.5	.44	.31	5
TJ01625	1/16 NPT/BSPT	.11	.25	.69	.5	.44	.31	5
TJ01630	1/16 NPT/BSPT	.11	.5	.69	.5	.44	.31	5
TJ01635	1/16 NPT/BSPT	.11	1.25	.69	.5	.44	.31	5
TJ01640	1/16 NPT/BSPT	.16	0	.69	.5	.44	.31	5
TJ01645	1/16 NPT/BSPT	M4 x .7	0	.69	.5	.44	.31	5
TJ00100	1/8 NPT/BSPT	.11	0	.82	.63	.50	.38	5
TJ00130	1/8 NPT/BSPT	.11	.25	.82	.63	.50	.38	5
TJ00131	1/8 NPT/BSPT	.11	.50	.82	.63	.50	.38	5
TJ00132	1/8 NPT/BSPT	.11	1.25	.82	.63	.50	.38	5
TJ00134	1/8 NPT/BSPT	.16	0	.82	.63	.50	.38	5
TJ00136	1/8 NPT/BSPT	.16	.50	.82	.63	.50	.38	5
TJ00138	1/8 NPT/BSPT	.16	1.25	.82	.63	.50	.38	5
TJ00141	1/8 NPT/BSPT	M5 x .8	0	.82	.63	.50	.38	5
TJ00142	1/4 NPT/BSPT	.11	0	.94	.75	.63	.44	5
TJ00144	1/4 NPT/BSPT	.11	.25	.94	.75	.63	.44	5
TJ00145	1/4 NPT/BSPT	.11	.50	.94	.75	.63	.44	5
TJ00146	1/4 NPT/BSPT	.11	1.25	.94	.75	.63	.44	5
TJ00101	1/4 NPT/BSPT	.16	0	.94	.75	.63	.44	5
TJ00148	1/4 NPT/BSPT	.16	.50	.94	.75	.63	.44	5
TJ00150	1/4 NPT/BSPT	.16	1.25	.94	.75	.63	.44	5
TJ00153	1/4 NPT/BSPT	M5 x .8	0	.94	.75	.63	.44	5
TJ00166	3/8 NPT/BSPT	.11	0	1.13	.88	.75	.50	5
TJ00170	3/8 NPT/BSPT	.11	1.25	1.13	.88	.75	.50	5
TJ00154	3/8 NPT/BSPT	.16	0	1.13	.88	.75	.50	5
TJ00156	3/8 NPT/BSPT	.16	.50	1.13	.88	.75	.50	5
TJ00158	3/8 NPT/BSPT	.16	1.25	1.13	.88	.75	.50	5
TJ00102	3/8 NPT/BSPT	.22	0	1.13	.88	.75	.50	5
TJ00160	3/8 NPT/BSPT	.22	.50	1.13	.88	.75	.50	5
TJ00162	3/8 NPT/BSPT	.22	1.25	1.13	.88	.75	.50	5
TJ00165	3/8 NPT/BSPT	M6 x 1.0	0	1.13	.88	.75	.50	5

# UNIVERSAL COOLANT NOZZLE FOR CNC MACHINES

New metric tapped balls allow use with Extension Tubes and

 Converts any NPT or BSPT hole to a fully adjustable nozzle

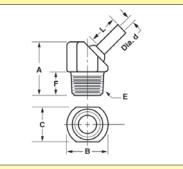
- Hits any target above mounting plane
- Adjusts easily for accurate coolant placement
- Difficult to accidentally knock out of adjustment
   Choose larger orifices for maximum flow

Choose smaller orifices when using multiple nozzles
 Choose tapped ball, if you need to quickly plug the orifice

(setscrew included) or to use with

Extension Tubes (page 17) or Spray Tips (page 16)
Longer extensions are a breeze to aim and shoot farther, great for Machining Centers and CNC Multi-Axis Grinders

Choose short extensions for tight spaces like CNC Turning Centers and Screw Machines





**TurretJets** are ideal for CNC Turning Centers, Machining Centers, Screw Machines and CNC Multi-Axis Grinders.

Material: Body: Acetal Maximum Pressure: 150 PSI (10 bar)

Ball & Extension: Stainless Steel Maximum Operating Temperature: 160°F (70°C)

WE RESERVE THE RIGHT TO CHANGE SPECIFICATIONS WITHOUT NOTICE OR OBLIGATION.

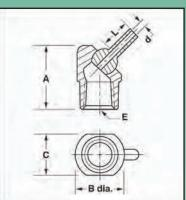
Turret Jet



# **UNIVERSAL CAP-TYPE COOLANT NOZZLE**

- Screws onto any NPT or BSPT pipe nipple just like a pipe cap
- Same great features as the TurretJet, except with female pipe thread
- Ideal for high production, dedicated machine tools with rigid coolant piping
  - Choose orifice size and nozzle extension to suit your application
- Choose short extensions for tight spaces and where stringy swarf is a problem
  - Long extensions make aiming a breeze and shoot farther
- Choose larger orifices for maximum flow Choose smaller orifices when using multiple nozzles Choose tapped ball if you need to quickly plug the orifice (setscrew included) or to use with **Extension Tubes** (page 17) or **Spray Tips** (page16)

DIMENSIONS I	N INCHES (except a	s noted)						
Part No.	Thread Size "E"	Orifice Dia. "d"	Extension "L"	A	В	C	Pkg Qty	
CJ07510	1/8 NPT/BSPT	.11	0	.82	.63	.50	5	
CJ07512	1/8 NPT/BSPT	.11	.25	.82	.63	.50	5	
CJ07513	1/8 NPT/BSPT	.11	.50	.82	.63	.50	5	
CJ07514	1/8 NPT/BSPT	.11	1.25	.82	.63	.50	5	
CJ07516	1/8 NPT/BSPT	.16	0	.82	.63	.50	5	
CJ07518	1/8 NPT/BSPT	.16	.50	.82	.63	.50	5	
CJ07520	1/8 NPT/BSPT	.16	1.25	.82	.63	.50	5	
CJ07523	1/8 NPT/BSPT	M5 x .8	0	.82	.63	.50	5	
CJ07524	1/4 NPT/BSPT	.11	0	.94	.75	.63	5	
CJ07526	1/4 NPT/BSPT	.11	.25	.94	.75	.63	5	
CJ07527	1/4 NPT/BSPT	.11	.50	.94	.75	.63	5	
CJ07528	1/4 NPT/BSPT	.11	1.25	.94	.75	.63	5	
CJ07530	1/4 NPT/BSPT	.16	0	.94	.75	.63	5	
CJ07532	1/4 NPT/BSPT	.16	.50	.94	.75	.63	5	
CJ07534	1/4 NPT/BSPT	.16	1.25	.94	.75	.63	5	
CJ07537	1/4 NPT/BSPT	M5 x .8	0	.94	.75	.63	5	
CJ07560	3/8 NPT/BSPT	.11	0	1.13	.88	.75	5	
CJ07538	3/8 NPT/BSPT	.16	0	1.13	.88	.75	5	
CJ07540	3/8 NPT/BSPT	.16	.50	1.13	.88	.75	5	
CJ07542	3/8 NPT/BSPT	.16	1.25	1.13	.88	.75	5	
CJ07544	3/8 NPT/BSPT	.22	0	1.13	.88	.75	5	
CJ07546	3/8 NPT/BSPT	.22	.50	1.13	.88	.75	5	
CJ07548	3/8 NPT/BSPT	.22	1.25	1.13	.88	.75	5	
CJ07552	3/8 NPT/BSPT	M6 x 1.0	0	1.13	.88	.75	5	





CapJet shown installed on end of threaded pipe.

Material: Body: Acetal Ball & Extension: Stainless Steel Maximum Pressure: 150 PSI (10 bar) Maximum Operating Temperature: 160°F (70°C)

#### **DIMENSIONS IN INCHES (except as noted)**

DIMENSIONS	IN INCHES (EXCE	pi as noteu)					
Part No.	Thread Size "E"	Orifice Dia. "d"	Extension "L"	B (Hex)	A	F	Pkg Qty
JB09005	M10 x 1.25	.11	0	17mm	.41	.36	5
JB09010	M10 x 1.25	.11	.25	17mm	.41	.36	5
JB09013	M10 x 1.25	.11	.50	17mm	.41	.36	5
JB09015	M10 x 1.25	.11	1.25	17mm	.41	.36	5
JB09020	M10 x 1.25	.16	0	17mm	.41	.36	5
JB09025	M10 x 1.25	.16	.50	17mm	.41	.36	5
JB09030	M10 x 1.25	.16	1.25	17mm	.41	.36	5
JB09033	M10 x 1.25	M5 x .8	0	17mm	.41	.36	5
JB09035	M10 x 1.5	.11	0	17mm	.41	.36	5
JB09040	M10 x 1.5	.11	.25	17mm	.41	.36	5
JB09043	M10 x 1.5	.11	.50	17mm	.41	.36	5
JB09045	M10 x 1.5	.11	1.25	17mm	.41	.36	5
JB09050	M10 x 1.5	.16	0	17mm	.41	.36	5
JB09055	M10 x 1.5	.16	.50	17mm	.41	.36	5
JB09060	M10 x 1.5	.16	1.25	17mm	.41	.36	5
JB09063	M10 x 1.5	M5 x .8	0	17mm	.41	.36	5
JB09065	M12 x 1.75	.11	0	17mm	.41	.36	5
JB09070	M12 x 1.75	.11	.25	17mm	.41	.36	5
JB09073	M12 x 1.75	.11	.50	17mm	.41	.36	5
JB09075	M12 x 1.75	.11	1.25	17mm	.41	.36	5
JB09080	M12 x 1.75	.16	0	17mm	.41	.36	5
JB09085	M12 x 1.75	.16	.50	17mm	.41	.36	5
JB09090	M12 x 1.75	.16	1.25	17mm	.41	.36	5
JB09093	M12 x 1.75	M5 x .8	0	17mm	.41	.36	5
JB09095	M20 x 1.5	.16	.75	24mm	.60	.50	5
JB09094	M20 x 1.5	.16	1.50	24mm	.60	.50	5
JB09096	M20 x 1.5	.22	.75	24mm	.60	.50	5
JB09098	M20 x 1.5	.22	1.50	24mm	.60	.50	5
JB09097	M20 x 1.5	.28	.75	24mm	.60	.50	5
JB09099	M20 x 1.5	.28	1.50	24mm	.60	.50	5
JB09100	1/8 NPT/BSPT	.11	0	17mm	.41	.39	5
JB09130	1/8 NPT/BSPT	.11	.25	17mm	.41	.39	5
JB09131	1/8 NPT/BSPT	.11	.50	17mm	.41	.39	5
JB09132	1/8 NPT/BSPT	.11	1.25	17mm	.41	.39	5
JB09134	1/8 NPT/BSPT	.16	0	17mm	.41	.39	5
JB09136	1/8 NPT/BSPT	.16	.50	17mm	.41	.39	5
JB09138	1/8 NPT/BSPT	.16	1.25	17mm	.41	.39	5
JB09141	1/8 NPT/BSPT	M5 x .8	0	17mm	.41	.39	5
JB09142	1/4 NPT/BSPT	.11	0	17mm	.41	.50	5
JB09144	1/4 NPT/BSPT	.11	.25	17mm	.41	.50	5
JB09145	1/4 NPT/BSPT	.11	.50	17mm	.41	.50	5
JB09146	1/4 NPT/BSPT	.11	1.25	17mm	.41	.50	5
JB09101	1/4 NPT/BSPT	.16	0	17mm	.41	.50	5
JB09148	1/4 NPT/BSPT	.16	.50	17mm	.41	.50	5
JB09150	1/4 NPT/BSPT	.16	1.25	17mm	.41	.50	5
JB09153	1/4 NPT/BSPT		0	17mm	.41	.50	5
JB09166	3/8 NPT/BSPT	.11	0	17mm	.41	.50	5
JB09168	3/8 NPT/BSPT	.11	.50	17mm	.41	.50	5
JB09170	3/8 NPT/BSPT	.11	1.25	17mm	.41	.50	5
JB09154	3/8 NPT/BSPT	.16	0	17mm	.41	.50	5
JB09156	3/8 NPT/BSPT	.16	.50	17mm	.41	.50	5
JB09158	3/8 NPT/BSPT	.16	1.25	17mm	.41	.50	5
JB09102	3/8 NPT/BSPT	.22	0	17mm	.41	.50	5
JB09160	3/8 NPT/BSPT	.22	.50	17mm	.41	.50	5
JB09162	3/8 NPT/BSPT	.22	1.25	17mm	.41	.50	5
JB09165	3/8 NPT/BSPT	M6 x 1.0	0	17mm	.41	.50	5



- Rated to 150 PSI (10 bar) Sizes available to fit almost every machine or tool holder
- Choose the orifice diameter and projection length to suit your application
- Choose larger orifices for maximum flow
- Choose smaller orifices when using multiple nozzles
- Choose tapped ball if you need to quickly plug the orifice (setscrew included) or to use with
  - *Extension Tubes* (page 17) or *SprayTips* (page 16)
- Short extensions are ideal for CNC lathes or vertical turning centers
- Long extensions are a breeze to aim and are perfect for horizontal machining centers



Material: Body: Acetal Ball & Extension: Stainless Steel Maximum Operating Temperature: 160°F (70°C) Maximum Pressure: 150 PSI (10 bar)

USTOM ORDERS



# SCREW-IN, FLUSH MOUNT COOLANT NOZZLE

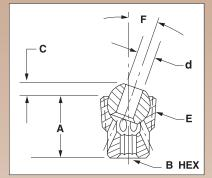
Screws into an NPT or BSPT hole just like a flush plug

■ 35 degrees adjustment either side of centerline ■ Rated to 150 psi max

■ Ideal for machining applications where nozzle projections must be minimized

# **DIMENSIONS IN INCHES**

Part No.	Thread Size "E"	Α	B(HEX)	С	Orifice Dia "d"	F(degrees)	Pkg Qty
PJ00510	1/8 NPT	.50	9/64	.12	.16	0-35	5
PJ00520	1/8 BSPT	.50	9/64	.12	.16	0-35	5
PJ00530	1/4 NPT/BSPT	.62	9/64	.15	.16	0-40	5
PJ00540	3/8 NPT/BSPT	.75	3/16	.18	.22	0-40	5



 Material:
 Body - Acetal
 Ball - Stainless Steel

 Maximum Operating Temperature:
 160°F (70°C)

Maximum Pressure: 150 PSI (10 bar)



Simply insert the end of allen wrench (included) into the hole in the stainless ball until it engages the hex hole in the acetal body, then tighten the *PlugJet* into the tapped hole until the body is flush.

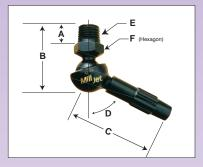


# COOLANT NOZZLE FOR VERTICAL & HORIZONTAL MACHINING CENTERS

Adjusts from full shutoff to fine fan spray to direct stream
 Aimable from zero to 90° with 360° sweep
 Stays put (doesn't vibrate out of place)
 No interference problems with clamps, fixtures or swarf
 Fits NPT and BSPT threads
 Rated to 100 psi (6.7 bar) maximum

#### **DIMENSIONS IN INCHES**

Part No.	Thread Size "E"	В	C	D (Degrees)	A	F	Pkg Qty		
MJ03010	1/8 NPT/BSPT	1.50	1.70	0-90	.44	.625	2		
MJ00117	MJ00117 1/4 NPT/BSPT 1.50 1.70 0-90 .44 .625 2								
- Recommended coolant filtration - 100 microns -									



 Material: Acetal
 Maximum Pressure:
 100 PSI (6.7 bar)

 Maximum Operating Temperature:
 160°F (70°C)



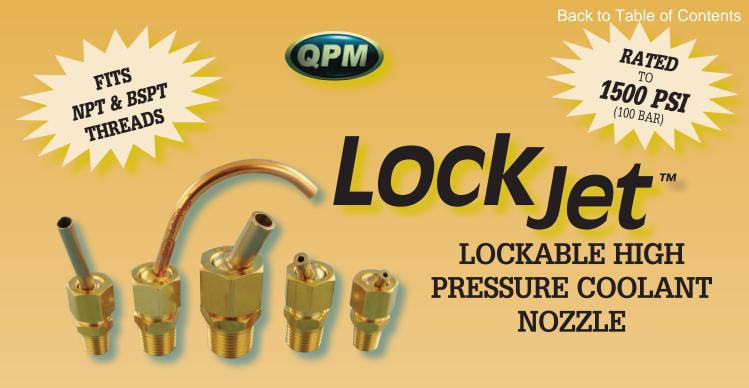




*MillJets* shown in use at various angles and spray widths.



*MillJets* shown installed on Vertical Machining Center showing wide and narrow spray.



Aimable and lockable Fits NPT and BSPT ports Ideal for applications where the nozzle could get bumped or knocked out of position Rated to 1500psi (100 bar) Easily interchangeable balls
 Choose the orifice and extension length to suit your application

Available with bendable copper extension tubes

#### **DIMENSIONS IN INCHES (except as noted)**

	-		Dise	0	E. da maian		Devit No	Disc	0 ti
Configuration	Size		Pkg.	Orifice	Extension	"F" max	Part No.	Pkg.	Configuration
(Complete Nozzle)	"E"	Complete Nozzle*	Qty.	Dia. "d"	"L"	(degrees)	Ball Only	Qty.	(Ball Only)
		LJ18110	5	.062	.25	33°	SSB23310	5	
J-F-	ЪТ	LJ18120	5	.062	1.25	28°	SSB23320	5	∣ ↓ Dia d
	S	LJ18130	5	.086	.25	33°	SSB23330	5	
	ß	LJ18140	5	.086	1.25	28°	SSB23340	5	Ī
9/16 HEX-	F	LJ18150	5	.117	.50	33°	SSB23350	5	
TIONER	NPT/B	LJ18160	5	.117	.1.25	28°	SSB23360	5	
1.12		LJ18165	5	.125	6.0	28°	LP05526	5	<u> </u>
1/2 HEX	8	LJ18170	5	.160	.50	28°	SSB23370	5	2.
	-	LJ18180	5	.160	1.25	28°	SSB23380	5	∠ 3/8 Dia
		LJ18210	5	.062	.38	33°	SSB23410	5	
	E.	LJ18220	5 5	.062	1.25	33° 33°	SSB23410 SSB23420	5	—+ ∣+— Dia d
×	PT	LJ18230	5	.086	.38	33°	SSB23420	5	
	S	LJ18235	5	.086	1.25	330	SSB23430	5	<u> </u>
	T/B	LJ18240	5	.117	.50	33°	SSB23433	5	
5/0	L L	LJ18245	5	.117	1.25	33°	SSB23445	5	Ĺ
5/8 HEX	Ë	LJ18255	5	.125	6.0	33°	LP05506	5	
1.23		LJ18260	5	.160	.50	33°	SSB23460	5	<u> </u>
9/16 HEX	1/4	LJ18265	5	.160	1.25	33°	SSB23465	5	-12mm Dia
		LJ18270	5	.220	.50	27°	SSB23470	5	
		LJ18275	5	.220	1.25	27°	SSB23475	5	
J-F	H	1 14 00 05	_	105		0.00		_	—, j₊— Dia d
	<b>D</b>	LJ18305	5	.125	6.0	38°	LP05514	5	
	S	LJ18310	5	.160	.75	33°	SSB23510	5	
	TB	LJ18320	5	.160	1.50	33°	SSB23520	5	
3/4 HEX-	F	LJ18330	5	.187	6.0	33°	LP05516	5	
1.41	NP	LJ18340	5	.220	.75	27º 27º	SSB23540	5	
13/16 HEX-		LJ18350	5	.220	1.50		SSB23550	5	, <u> </u>
	3/8	LJ18360	5	.280	.75	23°	SSB23560	5	15mm Dia
∠ <sub>E</sub>	3	LJ18370	5	.280	1.50	23°	SSB23570	5	Tomm Dia

\* Complete nozzle part no. includes body, nut and ball.

Material: Body and Nut: Brass SSB Balls: Stainless Steel LP Balls: see page 27 Maximum Operating Temperature: 300°F (150°C) Maximum Pressure: 1500 PSI (100bar)



- High velocity coolant stream increases productivity and tool life in machining and grinding operations
  - Also ideal for low pressure applications where abrasive swarf is a problem
  - Hits any target above mounting plane
    - Choose short extensions for tight spaces like CNC Turning Centers and Screw Machines
- Choose stainless steel bodies when using cutting oils not compatible with brass (i.e. oils containing active sulphur)
   Choose brass bodies for economy
   Pipe sizes fit NPT and BSPT threads
   1500 PSI Max (100 bar)
   Longer extensions are a breeze to aim and shoot farther, great for Machining Centers and CNC Multi-Axis Grinders



Short extensions aim easily with aiming tool (included).



Long extensions aim easily by hand.



Angled outlet versions can hit just about any target above the mounting plane.



**PressureMax** nozzle shown in use on CNC turning center. High velocity coolant stream prolongs tool life and aids chip control.



Interchangeable spray tips allow you to easily change orifice size and extension length to suit your application.

**PressureMax** Spray Tips can be mounted directly to toolholders or manifolds when space is limited, as in screw machine applications. See tables on following pages for port preparation detail.



**Pressure** Max<sup>™</sup>

Ordering Information: 1. Determine the port thread size required for your machine tool. 2. Choose nozzle body material (brass for general purpose, stainless steel when using cutting oils not compatible with cuprous alloys). 3. Determine orifice diameter required to match your pump's capacity at the desired pressure (refer to table on page 2). 4. Choose the extension length "L" to suit your application (longer extensions give more laminar flow, aim easily and shoot farther, while short extensions are ideal for tight spaces or where stringy swarf is a problem).

DIMENSIONS IN INCHES (except as noted)

	Nominal Size: 5/16 - 24 UNF									
Nozzle & Port Detail	MtI.	Part No. Complete Nozzle*	Pkg. Qty.	Orifice Dia."d"	Extension "L"	"F" max (degrees)	Part No. Spray Tip Only	Pkg. Qty.	Spray Tip and Mating Port Detail	
-7/16" HEX	BRASS	PM07310 PM07315 PM07320 PM07330	5 5 5 5	.040 .062 .062 .086	.25 0 .25 0	34º 40º 34º 36º	PMT08410 PMT08415 PMT08420 PMT08430	5 5 5 5	Dia. d J J J J J J J J J J J J J	
5/16" - 24 UNF (tapered) 5/16 - 24 UNF x .30 DP. MIN.	STAINLESS	PM07312-SS PM07316-SS PM07322-SS PM07332-SS	5 5 5 5	.040 .062 .062 .086	.25 0 .25 0	34º 40º 34º 36º	PMT08412-SS PMT08416-SS PMT08422-SS PMT08432-SS	5 5 5 5	O-RING - 6mm ID x 1mm Ø Part No. OR10210 5/16" - 24 UNF x .30 DP MIN. <u>342</u> - <u>348</u> - <u>348</u> - <u>272</u> - <u>280</u> Minor DIA. 32 - <u>32</u>	

\*Complete nozzle part no. includes body and spray tip.

#### **DIMENSIONS IN INCHES (except as noted)**

Maximum Operating Temperature: 160°F (70°C) Maximum Pressure: 1500 PSI (100 bar)

	Nominal Size: 1/16 NPT/BSPT									
Nozzle & Port Detail	MtI.	Part No. Complete Nozzle*	Pkg. Qty.	Orifice Dia."d"	Extension "L"	"F" max (degrees)	Part No. Spray Tip Only	Pkg. Qty.	Spray Tip and Mating Port Detail	
-7/16" HEX	BRASS	PM11610 PM11615 PM11620 PM11630	5 5 5 5	.040 .062 .062 .086	.25 0 .25 0	34º 40º 34º 36º	PMT08410 PMT08415 PMT08420 PMT08430	5 5 5 5	Dia. d 3/8" HEX 	
11/16" 3/8" HEX 1/16 NPT/BSPT 1/16 NPT or 1/16 BSPT	STAINLESS	PM11612-SS PM11616-SS PM11622-SS PM11632-SS	5 5	.040 .062 .062 .086	.25 0 .25 0	34º 40º 34º 36º	PMT08412-SS PMT08416-SS PMT08422-SS PMT08432-SS	5 5 5 5	5/16"- 24 UNJF O-RING - 6mm ID x 1mm Ø Part No. OR10210 5/16"- 24 UNF x .30 DP MIN. <u>342</u> - 348-+ Dameter + 2727 - 320 Minor DA	

\*Complete nozzle part no. includes body and spray tip.

Maximum Operating Temperature: 160°F (70°C) Maximum Pressure: 1500 PSI (100 bar)



#### DIMENSIONS IN INCHES (except as noted)

	Nominal Size: 1/8 NPT/BSPT										
Nozzle & Port Detail	MtI.	<b>Part No.</b> Complete Nozzle'	Pkg. Qty.	Orifice Dia."d"	Extension "L"	"F" max (degrees)	Part No. Spray Tip Only	Pkg. Qty.	Spray Tip and Mating Port Detail		
9/16" HEX 13/16" 1/2" HEX	BRASS	PM04010 PM05010 PM04022 PM06010 PM04032 PM07001 PM04038 PM04042 PM04046	5 5 5 5 5 5 5 5 5 5 5 5	.040 .062 .062 .086 .086 .117 .117 .117 .117 .160	.25 .25 1.25 .25 1.25 0 .25 1.25 0 .25 1.25 0	37° 37° 26° 37° 26° 41° 30° 26° 30°	PMT05020 PMT04510 PMT04514 PMT04520 PMT04523 PMT04525 PMT04526 PMT04528 PMT04528 PMT04534	5 5 5 5 5 5 5 5 5 5 5 5	→ Dia. d ↓ 1/2" HEX ↓ ↓ ↓ ↓ ↓ ↓ ↓ ↓ ↓ ↓ ↓ ↓ ↓ ↓ ↓		
1/8 NPT/BSPT 1/8 NPT or 1/8 BSPT	<b>STAINLESS</b>	PM04012-SS PM04020-SS PM04024-SS PM04030-SS PM04034-SS PM04039-SS PM04040-SS PM04044-SS PM04048-SS	555555555555	.040 .062 .062 .086 .086 .117 .117 .117 .117	.25 .25 1.25 .25 1.25 0 .25 1.25 0	37° 26° 37° 26° 41° 30° 26° 30°	PMT04505-SS PMT04512-SS PMT04516-SS PMT04522-SS PMT04522-SS PMT04522-SS PMT04527-SS PMT04529-SS PMT04529-SS PMT04536-SS	5 5 5 5 5 5 5 5 5 5 5 5 5	7/16"- 20 UNF x .30 DP MIN. 467 		

\*Complete nozzle part no. includes body and spray tip.

**DIMENSIONS IN INCHES (except as noted)** 

#### **Maximum Operating Temperature:** 160°F (70°C) Maximum Pressure: 1500 PSI (100 bar)

			No	ominal S	Size: 1/4	NPT/BS	<b>PT</b>			
Nozzle & Port Detail	MtI.	<b>Part No.</b> Complete Nozzle'	Pkg. Qty.	Orifice Dia."d"	Extension "L"	"F" max (degrees)	Part No. Spray Tip Only	Pkg. Qty.	Spray Tip and Mating Port Detail	
5/8" HEX	BRASS	PM07100 PM07110 PM04122 PM07120 PM04132 PM07130 PM04139 PM04138 PM04158 PM04142 PM07140 PM04148 PM04152	5 5 5 5 5 5 5 5 5 5 5 5 5 5 5 5 5 5 5	.040 .062 .062 .086 .117 .117 .117 .117 .117 .160 .160	.25 .25 1.25 .25 1.25 0 .25 .50 1.25 0 .50 1.25	36° 36° 32° 36° 32° 44° 36° 32° 36° 32° 32° 32°	PMT07020 PMT08010 PMT08014 PMT08020 PMT08024 PMT08030 PMT08030 PMT08050 PMT08034 PMT08040 PMT08042 PMT08044	5 5 5 5 5 5 5 5 5 5 5 5 5 5	→ Dia. d 9/16" нех ↓	
15/16" 9/16"HEX 1/4 NPT/BSPT 1/4 NPT or 1/4 BSPT	STAINLESS	PM04110-SS PM04120-SS PM04124-SS PM04130-SS PM04138-SS PM04138-SS PM04140-SS PM04159-SS PM04146-SS PM04146-SS PM04150-SS PM04154-SS	5 5 5 5 5 5 5 5 5 5 5 5 5 5 5 5 5 5 5	.040 .062 .062 .086 .086 .117 .117 .117 .117 .160 .160 .160	.25 .25 1.25 .25 1.25 0 .25 .50 1.25 0 .50 1.25	36° 32° 36° 32° 44° 36° 32° 36° 32° 32° 32°	PMT08005-SS PMT08012-SS PMT08026-SS PMT08026-SS PMT08028-SS PMT08028-SS PMT08032-SS PMT08051-SS PMT08045-SS PMT08041-SS PMT08043-SS PMT08046-SS	5 5 5 5 5 5 5 5 5 5 5 5 5 5 5 5 5 5 5	Part No. ON 10230 1/2"- 20 UNF x .30 DP MIN. 529 535 535 535 30° 337 -	
*Complete nozzle part no. includes body and spray tip. Maximum Operating Temperature: 160°F (70°C)										

uy anu spiay lip

0°C) ing rempe Maximum Pressure: 1500 PSI (100 bar)



	DIMENSIONS IN INCHES	(except as noted)	
--	----------------------	-------------------	--

	Nominal Size: 3/8 NPT/BSPT												
Nozzle & Port Detail	MtI.	Part No. Complete Nozzle*	Pkg. Qty.	Orifice Dia."d"	Extension "L"	"F" max (degrees)	Part No. Spray Tip Only	Pkg. Qty.	Spray Tip and Mating Port Detail				
3/4" HEX 45° 1/8" 1/8" 1/16" HEX 3/8 NPT/BSPT 3/8 NPT or 3/8 BSPT	BRASS	PM08210 PM08214 PM08220 PM08224 PM08230 PM08234 PM08238 PM08240 PM08244 PM08258 PM08258 PM08250 PM08254	5 5 5 5 5 5 5 5 5 5 5 5 5 5 5 5 5 5 5	.062 .062 .086 .086 .117 .117 .160 .160 .160 .197 .220 .220 .220	.38 1.25 .38 1.25 .50 1.25 0 .50 1.25 .50 0 .50 1.25	40° 40° 40° 40° 40° 40° 42° 40° 40° 34° 34° 34° 34°	PMT08110 PMT08114 PMT08120 PMT08124 PMT08130 PMT08134 PMT08138 PMT08140 PMT08144 PMT08158 PMT08148 PMT08150 PMT08154	5 5 5 5 5 5 5 5 5 5 5 5 5 5 5 5 5 5 5	Dia. d 11/16" HEX L 11/16" HEX L 11/16" HEX L 11/16" HEX 21 09 5/8"- 18 UNJF 0-RING - 13mm ID x 1mm Ø Part No. OR10240 5/8"- 18 UNF x .30 DP MIN. 654 660 Diameter 30°				
	STAINLESS	PM08212-SS PM08216-SS PM08226-SS PM08236-SS PM08236-SS PM08239-SS PM08239-SS PM08246-SS PM08246-SS PM08260-SS PM08260-SS PM08260-SS PM08252-SS PM08256-SS	5 5 5 5 5 5 5 5 5 5 5 5 5 5 5 5 5 5 5	.062 .062 .086 .086 .117 .117 .160 .160 .160 .197 .220 .220 .220	.38 1.25 .38 1.25 .50 1.25 0 .50 1.25 .50 0 .50 0 .50 1.25	40° 40° 40° 40° 40° 40° 42° 40° 40° 34° 34° 34° 34°	PMT08112-SS PMT08116-SS PMT08126-SS PMT08136-SS PMT08136-SS PMT08139-SS PMT08139-SS PMT08142-SS PMT08146-SS PMT08160-SS PMT08160-SS PMT08152-SS PMT08156-SS	5 5 5 5 5 5 5 5 5 5 5 5 5 5 5 5 5 5 5	- <u>571</u> 579 Minor DIA.				

\*Complete nozzle part no. includes body and spray tip.

#### **DIMENSIONS IN INCHES (except as noted)**

Maximum Operating Temperature: 160°F (70°C) Maximum Pressure: 1500 PSI (100 bar)

		Nominal Size: M6, M8, M10											
Nozzle & Port Detail	MtI.	Size "E"	Part No. Complete Nozzle*	Pkg. Qty.	Orifice Dia."d"	Extension "L"	A	"F" max (degrees)	Part No. Spray Tip Only	Pkg. Qty.	Spray Tip and Mating Port Detail		
3/8" HEX 7/16" HEX 3/8 THREAD SIZE E	STAINLESS	M10x1.5 M10x1.25 M8x1.25 M6x1	PM22012-SS PM22016-SS PM22022-SS PM22032-SS PM22112-SS PM22122-SS PM22132-SS PM22216-SS PM22216-SS PM22216-SS PM22232-SS PM22316-SS PM22316-SS PM22316-SS PM2232-SS PM2232-SS	5 5 5 5 5 5 5 5 5 5 5 5 5 5 5 5 5 5 5	.040 .062 .086 .040 .062 .062 .086 .040 .062 .086 .040 .062 .086	.25 0 .25 0 .25 0 .25 0 .25 0 .25 0 .25 0 .25 0 .25 0 .25 0 .25 0	.30 .30 .30 .30 .33 .33 .33 .33 .33 .33	34° 40° 34° 36° 34° 34° 36° 34° 34° 36° 34° 36° 34° 36°	PMT08412-SS PMT08416-SS PMT08422-SS PMT08412-SS PMT08416-SS PMT08422-SS PMT08422-SS PMT08432-SS PMT08422-SS PMT08432-SS PMT08432-SS PMT08412-SS PMT08412-SS PMT08412-SS PMT08432-SS	5 5 5 5 5 5 5 5 5 5 5 5 5 5 5 5 5 5 5	Dia. d 3/8" HEX 		

\*Complete nozzle part no. includes body and spray tip.

Maximum Operating Temperature: 160°F (70°C) Maximum Pressure: 1500 PSI (100 bar)



# **Compression Fittings** RECOMMENDED FOR USE WITH Jet Tubes<sup>TM</sup> (see page 18)

■ Available in NPT and BSPT pipe threads

#### **DIMENSIONS IN INCHES (except as noted)**

MALE CONNECTOR (includes nut and sleeve)											
Part No.	Tube	Thread	Straight Thread	"C"	L	Pkg	Configuration				
Tart NO.	Size	"E"	(Nut End)	Hex	-	Qty	oomigatation				
CF15510		1/16 NPT/BSPT		7/16	1.08	5					
CF15010		1/8 NPT		7/16	1.08	5					
CF15210	3/16	1/8 BSPT	3/8 - 24 UN	7/16	1.08	5					
CF15030		1/4 NPT		9/16	1.27	5					
CF15230		1/4 BSPT		9/16	1.27	5					
CF15530		M8x1.0		7/16	1.10	5					
CF15535		M8x1.25		7/16	1.10	5					
CF15538		M10x1.0		7/16	1.13	5					
CF15540		M10x1.25		7/16	1.13	5					
CF15545		M10x1.5		7/16	1.13	5					
CF15020		1/8 NPT		7/16	1.10	5					
CF15220	1/4	1/8 BSPT	7/16 - 24 UN	7/16	1.10	5	↑ <b>•</b> _E				
CF15040		1/4 NPT		9/16	1.30	5					
CF15240		1/4 BSPT		9/16	1.30	5	C				
CF15550		M12x1.75		1/2	1.20	5	C				
CF15025		1/8 NPT		1/2	1.15	5					
CF15225	5/16	1/8 BSPT	1/2 - 24 UN	1/2	1.15	5					
CF15050		1/4 NPT		9/16	1.33	5					
CF15250		1/4 BSPT		9/16	1.33	5					
CF15060		1/4 NPT		9/16	1.42	5					
CF15260	3/8	1/4 BSPT	9/16 - 24 UN	9/16	1.42	5					
CF15070		3/8 NPT		11/16	1.44	5					
CF15270		3/8 BSPT		11/16	1.44	5					

MALE ELBO	W (includes nut	and sleeve)					
Part No.	Tube Size	Thread "E"	Straight Thread (Nut End)	L	N	Pkg Qty	Configuration
CF15110 CF15310 CF15130 CF15330	3/16	1/8 NPT 1/8 BSPT 1/4 NPT 1/4 BSPT	3/8 - 24 UN	.84 .84 .86 .86	.69 .69 .93 .93	5 5 5 5	
CF15330 CF15120 CF15320 CF15140 CF15340	1/4	1/4 DSFT 1/8 NPT 1/8 BSPT 1/4 NPT 1/4 BSPT	7/16 - 24 UN	.86 .86 .86 .86	.74 .74 .94 .94	5 5 5 5 5	
CF15125 CF15325 CF15150 CF15350	5/16	1/8 NPT 1/8 BSPT 1/4 NPT 1/4 BSPT	1/2 - 24 UN	.88 .88 .95 .95	.74 .74 .93 .93	5 5 5 5 5	
CF15160 CF15360 CF15170 CF15370	3/8	1/4 NPT 1/4 BSPT 3/8 NPT 3/8 BSPT	9/16 - 24 UN	1.03 1.03 1.03 1.03 1.03	.93 .93 1.00 1.00	5 5 5 5 5	EE

		NUT				SLEEVE				
Part No.	Tube Size	Internal Thread	"C" Hex	Pkg Qty	Configuration	Part No.	Tube Size	Pkg Qty	Configuration	
CF15410 CF15420 CF15422 CF15424	3/16 1/4 5/16 3/8	3/8 - 24 UN 7/16 - 24 UN 1/2 - 24 UN 9/16 - 24 UN	7/16 1/2 9/16 5/8	25 25 25 25	C Hex	CF15430 CF15440 CF15450 CF15460	3/16 1/4 5/16 3/8	25 25 25 25		

Material: Brass Maximum Pressure: 500 PSI (33 bar) Maximum Operating Temperature: 300°F (150°C)

#### **Ordering Information**

Determine if your machine employs NPT or BSPT ports. Order connectors and elbows to suit. Order spare nuts and sleeves to enable easy swapping of JetTubes without changing connectors.

Back to Table of Contents

Available in Brass or Acetal

STOP! Now you can use NPT fittings on your metric machine tools! Put that NPT tap away! These work great with TurretJets (pg 4) and CapJets! (pg 5)

FITS

Eit

VPT and BSPT

# PIPE FITTINGS FOR COOLANT NOZZLES

Dual

Fits both NPT and BSPT (metric pipe) threads Compact design is ideal for tight spaces Allows you to use inch or metric fittings and nozzles
 Acetal version rated to 150 psi (10 bar) maximum

Rectar version rated to 1500 psr (10 bar) maximum
 Brass version rated to 1500 psi (100 bar) maximum

**DualFit** brass adaptor allows **PressureMax** nozzle to be used in screw-lock socket having BSPT port.

Adaptors are great for mounting *TurretJet* an *PressureMax* nozzles i

counterbored ports

#### **DIMENSIONS IN INCHES**

DF08 is pe for JOHN Turni Cente

[														
		Part No.	Thread "E"	Thread "F"	Material	L	A	D	Dia "d"	Pkg Qty	Configuration			
	е	DF08505	1/8 NPT/BSPT	1/8 NPT/BSPT	Acetal	.80	.40	.41	.25	5	<b>←</b> L →			
	lqq	DF08705B	1/8 NPT/BSPT	1/8 NPT/BSPT	Brass	.80	.40	.41	.25	5				
	ī	DF08510	1/4 NPT/BSPT	1/4 NPT/BSPT	Acetal	.88	.44	.53	.31	5	↓ <del>FFFFFF</del>			
	Close Nipple	DF08710B	1/4 NPT/BSPT	1/4 NPT/BSPT	Brass	.88	.44	.53	.31	5	D dia			
	ö	DF08515	3/8 NPT/BSPT	3/8 NPT/BSPT	Acetal	1.00	.50	.66	.44	5				
		DF08715B	3/8 NPT/BSPT	3/8 NPT/BSPT	Brass	1.00	.50	.66	.44	5	EJLF			
[		DF08520	1/8 NPT/BSPT	1/8 NPT/BSPT	Acetal	1.50	.34	.41	.25	5				
	ple	DF08720B	1/8 NPT/BSPT	1/8 NPT/BSPT	Brass	1.50	.34	.41	.25	5				
	Nipple	DF08525	1/4 NPT/BSPT	1/4 NPT/BSPT	Acetal	1.50	.44	.53	.31	5	THEFT TITLET			
	Long N	DF08725B	1/4 NPT/BSPT	1/4 NPT/BSPT	Brass	1.50	.44	.53	.31	5	D dia			
		DF08530	3/8 NPT/BSPT	3/8 NPT/BSPT	Acetal	1.50	.50	.66	.44	5				
8840B		DF08730B	3/8 NPT/BSPT	3/8 NPT/BSPT	Brass	1.50	.50	.66	.44	5	∣ E- <sup>1</sup> <sup>1</sup> -F ′			
		DF08835B	M12x1.75	1/8 NPT/BSPT	Brass	.81	.50	.56	.28	5				
NFORD	-	DF08840B	M14x1.0	1/8 NPT/BSPT	Brass	.40	.28	.62	.31	5				
ning 🔫 ters	ing	DF08535	1/4 NPT/BSPT	1/8 NPT/BSPT	Acetal	.65	.44	.56	.31	5	T REFER			
	Bushing	DF08735B	1/4 NPT/BSPT	1/8 NPT/BSPT	Brass	.65	.44	.56	.31	5	D Hex			
	ā	DF08540	3/8 NPT/BSPT	1/4 NPT/BSPT	Acetal	.73	.50	.75	.42	5	F			
		DF08740B	3/8 NPT/BSPT	1/4 NPT/BSPT	Brass	.73	.50	.75	.42	5				
[		DF08545	1/8 NPT/BSPT	1/8 NPT/BSPT	Acetal	.78	.40	.46	.25	5				
	L	DF08745B	1/8 NPT/BSPT	1/8 NPT/BSPT	Brass	.78	.40	.46	.25	5				
	oto	DF08550	1/4 NPT/BSPT	1/4 NPT/BSPT	Acetal	.93	.50	.60	.31	5				
	Adaptor	DF08750B	1/4 NPT/BSPT	1/4 NPT/BSPT	Brass	.93	.50	.60	.31	5	Ddia			
	◄	DF08555	3/8 NPT/BSPT	3/8 NPT/BSPT	Acetal	1.04	.55	.73	.37	5	F ATTACT FRAME F			
		DF08755B	3/8 NPT/BSPT	3/8 NPT/BSPT	Brass	1.04	.55	.73	.37	5				

Maximum Pressure: Acetal: 150 PSI (10 bar) Brass: 1500 PSI (100 bar) Maximum Operating Temperature: Acetal: 160°F (70°C) Brass: 300°F (150°C)




# FOR USE IN TAPPED-BALL NOZZLES

Available in various orifice diameters I ldeal for concentrating the coolant stream at the cutting edge

■ Angled outlet **SprayTips** enable aiming outside a nozzle's normal range of motion

Туре	Part No.	Thread "E"	Orifice Dia. "d"	L	A	"C" Hex	Pkg Qty	Configurat
	ST16510 ST16515	M3.5 x .6 M3.5 x .6	.062 .086	.42 .42	.14 .14	3/16 3/16	5 5	μ
	ST16520 ST16525	M4 x .7 M4 x .7	.062 .086	.54 .54	.18 .18	3/16 3/16	5 5	+ A +
	ST16530 ST16535	M5 x .8 M5 x .8	.062	.63 .63	.21 .21	1/4 1/4 1/4	5 5 5	E
+	ST16540 ST16545 ST16550	M5 x .8 M6 x 1.0 M6 x 1.0	.117 .062 .086	.63 .63 .63	.21 .21 .21	1/4 1/4 1/4	5 5 5	
Straight Outlet	ST16555 ST16560	M6 x 1.0 M6 x 1.0 M6 x 1.0	.117 .150	.63	.21 .21	1/4 1/4	5 5	
Straigh	ST16565 ST16570	M8 x 1.25 M8 x 1.25	.062 .086	.80 .80	.30 .30	3/8 3/8	5 5	200
0,5	ST16575 ST16580 ST16585	M8 x 1.25 M8 x 1.25 M8 x 1.25	.117 .160 .220	.80 .80 .80	.30 .30 .30	3/8 3/8 3/8	5 5 5	
	ST16610 ST16615	1/8NPT/BSPT 1/8NPT/BSPT	.062	.90 .90	.37 .37	1/2 1/2	5 5	
	ST16620 ST16625	1/8NPT/BSPT 1/8NPT/BSPT	.117 .160	.90 .90	.37 .37	1/2 1/2	5 5	
	ST16630 ST16635	1/8NPT/BSPT 1/8NPT/BSPT	.220 .280	.90 .90	.37 .37	1/2 1/2	5 5	
Outlet	ST16650 ST16655 ST16660	M3.5 x .6 M4 x .7 M5 x .8	.062 .062 .086	.32 .36 .42	.14 .18 .21	3/16 3/16 1/4	5 5 5	
Angled Outlet	ST16665 ST16670	M6 x 1.0 M6 x 1.0 M6 x 1.0	.086 .086 .117	.42 .42 .42	.21 .21 .21	1/4 1/4 1/4	5 5 5	Ē

#### **DIMENSIONS IN INCHES (except as noted)**



45 d



SprayTips can be used in a wide variety of nozzles including; ScrewBalls, JetBolts, BrassBalls, BlackEyes, TurretJets, JetTubes, SweatJets, CapJets and BugEyes.

Material: Brass

Maximum Pressure: 500 psi (33 bar)

Maximum Operating Temperature: 300°F (150°C)



**Extension Tubes** 

**ExtensionTubes** can be used in a wide variety of **QPM** nozzles

**Extension Tubes** install in seconds and make aiming a breeze

- Choose rigid brass **Extension Tubes** to direct coolant straight to the cutting edge
- Choose bendable copper **Extension Tubes** to direct coolant around obstructions
- Cut tube to desired length to suit your application

# DIMENSIONS IN MILLIMETERS RIGID BRASS EXTENSION TUBES

PART NO. "E"	THREAD "L"	LENGTH Dia. "d"	INSIDE Qty	Pkg	Configuration
SBT09705	M3.5 X .6	30mm	2mm	5	   _— E
SBT09710	M4 x .7	30mm	2mm	5	
SBT09720	M5 x .8	40mm	3mm	5	
SBT09730	M6 x 1.0	50mm	4mm	5	L
SBT09735	M7 x 1.0	55mm	5mm	5	
SBT09740	M8 x 1.25	55mm	5.5mm	5	

Material: Brass Maximum Pressure: 500 PSI (33 bar) Max Operating Temperature: 300°F (150°C)

# DIMENSIONS IN INCHES (except as noted) BENDABLE COPPER EXTENSION TUBES

PART NO.	THREAD "E"	"C" Hex	Tubing Size "A"	Tubing ID "d"	Pkg Qty	Configuration					
ET09805	M3.5 x .6	3/16"	1/8"	.07"	5						
ET09810	M4 x .7	3/16"	1/8"	.07"	5	← 6 <sup>1</sup> /8" →					
ET09820	M5 x .8	1/4"	3/16"	.12"	5	"C" Hex					
ET09830	M6 x 1.0	1/4"	3/16"	.12"	5						
ET09835	M7 x 1.0	5/16"	1/4"	.18"	5	E A d					
ET09840	M8 x 1.25	5/16"	1/4"	.18"	5						
ET09845	M8 x .5	6mm	3/16"	.12"	5						
ET09850	M8 x .5	7mm	1/4"	.18"	5	Ideal for					
ET09855	M10 x .5	6mm	3/16"	.12"	5	Coromant Capto* toolholders					
ET09860	M10 x .5	8mm	1/4"	.18"	5						
ET09865	M12 x .5	6mm	3/16"	.12"	5	*Coromant Capto is a registered trademark of					
ET09870	M12 x .5	8mm	1/4"	.18"	5	Sandvik AB					
ET09875	M12 x .5	10mm	5/16"	.25"	5	J					



**Brass ExtensionTubes** are ideal for directing coolant straight to the cutting edges.



**Bendable ExtensionTubes** allow coolant to be directed around obstructions such as floating tap holders (above) or insert clamps (below)

Material: Hex Fitting: Brass Tube: Copper Solder: Lead-free

Max Pressure: 500 PSI (33 bar)

Maximum Operating Temperature: 300°F (150°C)



WE RESERVE THE RIGHT TO CHANGE SPECIFICATIONS WITHOUT NOTICE OR OBLIGATION.

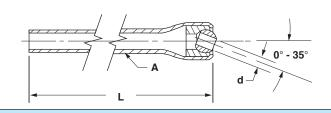


# COPPER TUBE WITH INTEGRAL, AIMABLE OUTLET ORIFICE

Just cut the copper tube to your desired length, bend as required, then aim the spherical outlet orifice to hit your target
 Ideal for CNC grinders, mill/turn centers and screw machines
 Rated up to 500 psi (33 bar) (will vary with application)
 Metric tapped balls in the 1/4", 5/16", and 3/8" sizes allow use with Extension Tubes (page 17) and Spray Tips (page 16)

	-			
PART NO.	TUBING SIZE "A"	LENGTH "L"	ORIFICE Dia. "d"	Pkg Qty
JT13010	3/16"	5 3/4"	.08"	5
JT13020	1/4"	5 3/4"	M3.5 x .6	5
JT13025	5/16"	11 3/4"	M4 x .7	5
JT13030	3/8"	11 3/4"	M5 x .8	5





 Material:
 Tube:
 Copper

 Socket:
 Acetal

 Ball:
 Stainless Steel

 Maximum
 Pressure:
 500 PSI (33 bar)

 Maximum
 Operating Temperature:
 160°F (70°C)



JetTubes shown on CNC turning center.



# SWEAT FITTINGS THAT ADAPT YOUR FAVORITE HOSES AND NOZZLES TO COPPER TUBING

■ Easy to solder ■ Increases nozzle reliability by allowing use of short rigid hoses ■ Rated to 500 psi<sup>+</sup> ■ Allows **SwiveIMax**, 1/4" Locline\*, **QPM Spray Tips** and **PressureMax** Spray Tips to be used on copper tubing ■ Ideal for CNC Tool and Cutter Grinders, CNC Mill/Turn Centers and screw machines

> d ∔ all

#### DIMENSIONS IN INCHES (except as noted)

BALL TYPE (fits Swive/Max or 1/4" Loc-Line*)											
art No.	Tubing Size "A"	Outlet Ball Fits:	L	F	Dia "D"	Dia "d"	Pkg Qty	Configuration			
J14040	1/4	SwivelMax	.99	.38	.38	.22	5				
J14045	1/4	1/4" Loc-Line	.52	.38	.38	.22	5				
J14050	5/16	SwivelMax	1.05	.44	.44	.22	5				
J14055	5/16	1/4" Loc-Line	.90	.44	.44	.28	5	A 0			
J14060	3/8	SwivelMax	1.15	.50	.49	.22	5	Dia. D <sup>1</sup> Outlet B			
J14065	3/8	1/4" Loc-Line	1.08	.56	.50	.28	5	Dia. D <sup>1</sup> Outlet Ba			
	art No. J14040 J14045 J14050 J14055 J14060	art No. Tubing Size "A" J14040 1/4 J14045 1/4 J14050 5/16 J14055 5/16 J14060 3/8	art No. Tubing Outlet Ball Size "A" Fits: J14040 1/4 SwivelMax J14045 1/4 1/4" Loc-Line J14050 5/16 SwivelMax J14055 5/16 1/4" Loc-Line J14060 3/8 SwivelMax	Tubing         Outlet Ball         L           Size "A"         Fits:         2000           J14040         1/4         SwivelMax         99           J14045         1/4         1/4" Loc-Line         .52           J14050         5/16         SwivelMax         1.05           J14055         5/16         1/4" Loc-Line         .90           J14060         3/8         SwivelMax         1.15	Tubing Size "A"         Outlet Ball Fits:         L         F           J14040         1/4         SwivelMax         .99         .38           J14045         1/4         1/4" Loc-Line         .52         .38           J14050         5/16         SwivelMax         1.05         .44           J14055         5/16         1/4" Loc-Line         .90         .44           J14060         3/8         SwivelMax         1.15         .50	Tubing Size "A"         Outlet Ball Fits:         L         F         Dia "D"           J14040         1/4         SwivelMax         .99         .38         .38           J14045         1/4         1/4" Loc-Line         .52         .38         .38           J14050         5/16         SwivelMax         1.05         .44         .44           J14055         5/16         1/4" Loc-Line         .90         .44         .44           J14060         3/8         SwivelMax         1.15         .50         .49	Tubing Size "A"         Outlet Ball Fits:         L         F         Dia "D"         Dia "d"           J14040         1/4         SwivelMax         .99         .38         .38         .22           J14045         1/4         1/4" Loc-Line         .52         .38         .38         .22           J14050         5/16         SwivelMax         1.05         .44         .44         .22           J14055         5/16         1/4" Loc-Line         .90         .44         .44         .28           J14060         3/8         SwivelMax         1.15         .50         .49         .22	Tubing Size "A"         Outlet Ball Fits:         L         F         Dia "D"         Dia "d"         Pkg Qty           J14040         1/4         SwivelMax         .99         .38         .38         .22         5           J14045         1/4         1/4" Loc-Line         .52         .38         .38         .22         5           J14050         5/16         SwivelMax         1.05         .44         .44         .22         5           J14055         5/16         1/4" Loc-Line         .90         .44         .44         .28         5           J14060         3/8         SwivelMax         1.15         .50         .49         .22         5			

## THREADED TYPE (fits QPM SprayTips - see page 16)

		- 1		-	•		-	•
Part No.	Tubing Size "A"	Outlet Thread "E"	L	F	В	"C" Hex	Pkg Qty	Configuration
SJ14130	3/16	M5 x .8	.56	.31	.25	.25	5	I →
SJ14140	1/4	M6 x 1.0	.62	.37	.25	.31	5	F→ F→C Hex
SJ14150	5/16	M8 x 1.25	.81	.50	.31	.38	5	A Thread E
SJ14160	3/8	1/8 NPT/BSPT	.94	.56	.25	.50	5	A x B dp

# PressureMax TYPE (fits PressureMax SprayTips - see pages 10-13)

Tubing Size "A"	Outlet Thread "E"	L	F	В	"C" Hex	Pkg Qty	Configuration
1/4	5/16-24 UNJF	.68	.38	.20	.44	5	
1/4	7/16-20 UNJF	.75	.42	.20	.56	5	<b>◄ L ◄</b>
5/16	7/16-20 UNJF	.75	.44	.20	.56	5	
5/16	1/2 -20 UNJF	1.0	.56	.25	.62	5	A Thread E
3/8	7/16-20 UNJF	.75	.44	.20	.56	5	
3/8	1/2 -20 UNJF	1.0	.56	.25	.62	5	C HEX_
	Size "A" 1/4 1/4 5/16 5/16 3/8	Size "A"         Thread "E"           1/4         5/16-24 UNJF           1/4         7/16-20 UNJF           5/16         7/16-20 UNJF           5/16         1/2 -20 UNJF           3/8         7/16-20 UNJF	Size "A"         Thread "E"           1/4         5/16-24 UNJF         .68           1/4         7/16-20 UNJF         .75           5/16         7/16-20 UNJF         .75           5/16         1/2 -20 UNJF         1.0           3/8         7/16-20 UNJF         .75	Size "Å"         Thread "E"           1/4         5/16-24 UNJF         .68         .38           1/4         7/16-20 UNJF         .75         .42           5/16         7/16-20 UNJF         .75         .44           5/16         1/2 -20 UNJF         1.0         .56           3/8         7/16-20 UNJF         .75         .44	Size "A"         Thread "E"         Image: Im	Size "A"         Thread "E"         Hex           1/4         5/16-24 UNJF         .68         .38         .20         .44           1/4         7/16-20 UNJF         .75         .42         .20         .56           5/16         7/16-20 UNJF         .75         .44         .20         .56           5/16         1/2 -20 UNJF         1.0         .56         .25         .62           3/8         7/16-20 UNJF         .75         .44         .20         .56	Size "A"         Thread "E"         Hex         Qty           1/4         5/16-24 UNJF         .68         .38         .20         .44         5           1/4         7/16-20 UNJF         .75         .42         .20         .56         5           5/16         7/16-20 UNJF         .75         .44         .20         .56         5           5/16         1/2 -20 UNJF         1.0         .56         .25         .62         5           3/8         7/16-20 UNJF         .75         .44         .20         .56         5



*SweatJets* allow a wide variety of nozzles to be mounted to copper tubing.



**SweatJets** are easy to solder using a propane torch. Material: Brass Maximum Pressure: 500 psi (33 bar) Maximum Operating Temperature: 160° F (70° C)

Refrigeration Grade Coil Length = 118 in (3 m)

19

SOLDER Highly recommended for soldering *SweatJets* Part No. SOL14600

.062" (1.5 mm) Lead Free, Rosin Core 4 oz. (227g) roll



† DO NOT EXCEED MAXIMUM PRESSURE RATING OF MATING HOSE SYSTEM

\* LOC-LINE IS A TRADEMARK OF LOCKWOOD PRODUCTS INC.

WE RESERVE THE RIGHT TO CHANGE SPECIFICATIONS WITHOUT NOTICE OR OBLIGATION.

#### **COPPER TUBING**

Part No.	Tubing Size	TUBE I.D.
COP14730	3/16	.12
COP14740	1/4	.18
COP14750	5/16	.25
COP14760	3/8	.31

# Back to Table of Contents

Available with **FixedFlow** or **VariFlow** end nozzles New Adaptors! Now you can attach Loc-Line\* and Snap-Loc\*\* nozzles to SwivelMax hose!

RATED TO 100 PSI (6.7 BAR) Each joint swivels an incredible 72° either side of centerline

# MODULAR COOLANT NOZZLE SYSTEM FOR CNC AND MANUAL MACHINE TOOLS

Swivelmax

Extremely versatile system with incredible range of motion in each joint

- Compact design is ideal for tight spaces
- Available with **FixedFlow** or **VariFlow** nozzles and interchangeable orifices
- Rated to 100 PSI<sup>+</sup> (6.7 bar) maximum Available with threaded or spherical bases
- Vibration resistant joints provide superior reliability in CNC lathe turrets where inertial forces are high
  - New adaptors allow attachment to Loc-Line\* and Snap-Loc\*\* systems








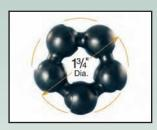
SwivelMax system with FixedFlow end nozzles is ideal for CNC lathes due to its compactness and flexibility.







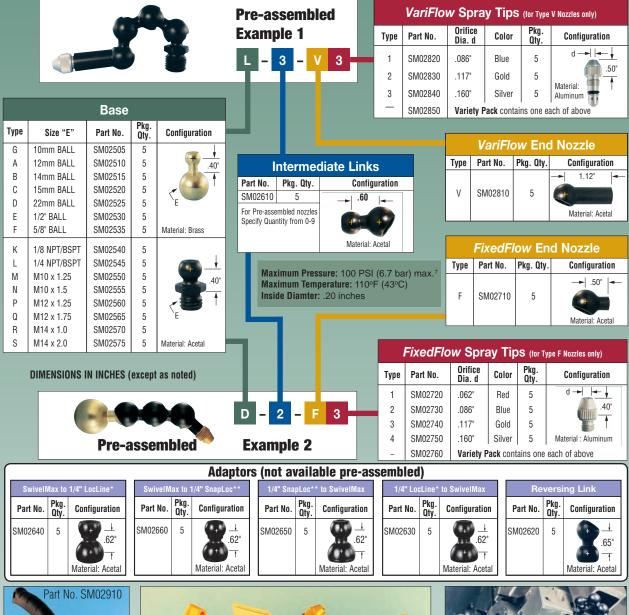
**VariFlow** end nozzles enable infinite flow control from full shutoff to full flow with fingertip control. They are ideal for manual and CNC mills.



**SwivelMax** links swivel 72° either side of centerline enabling it to come full circle within a 13/4" inscribed circle.

# **ORDERING INFORMATION**

**SwivelMax** components can be ordered in packages using the Part No.'s below (pliers SM02910 are required for assembly and disassembly). They can also be ordered pre-assembled in a wide variety of configurations. To order pre-assembled nozzles, specify the type of base, the number of intermediate links, end nozzle and orifice diameter as per examples below.





**Assembly Pliers** These are a must to assemble or disassemble **SwivelMax** parts. High quality construction with lifetime warranty.



Adaptors

Use adaptors to attach LocLine\* and SnapLoc\*\* nozzles to *SwivelMax* hose and vice versa. Application examples shown above are (left to right) SM02640 - used to attach LocLine\* spray-bar to *SwivelMax* hose SM02660 - used to attach SnapLoc\*\* flare nozzle to *SwivelMax* hose SM02650 - used to attach *Fixed-Flow* nozzle to SnapLoc\*\* hose SM02630 - used to attach *Vari-Flow* nozzle to LocLine\* hose



**Reversing Link** Allows bases to be used on both ends of assembled **Swive/Max** line; ideal for plumbing coolant to insert drills (not available pre-assembled).

\*LOC LINE IS A TRADEMARK OF LOCKWOOD PRODUCTS INC. \*\*SNAP LOC IS A TRADEMARK OF CEDARBURG INDUSTRIES † DO NOT EXCEED MAXIMUM PRESSURE RATING OF MATING HOSE SYSTEM WE RESERVE THE RIGHT TO CHANGE SPECIFICATIONS WITHOUT NOTICE OR OBLIGATION.







# **MODULAR HOSE SYSTEM**



# TO GET WHERE OTHERS CANNOT REACH

Extremely flexible system affords unparalleled range of motion

■ Vibration resistant ■ Non electro-conductive ■ Resistant to chemical agents

Fits NPT and BSPT threads











Material: Acetal Maximum Operating Temperature: 122°F (50° C) Maximum Pressure: up to 90 PSI (6 bar) (will vary with application)




AL 360 - S	Standard F	ittings			Inside Diameter 10mm (3/8 inch)
	Part No.	Description		Part No.	Description
	AL1818	Standard Pack 22 radial connectors	<b></b>	AL1833	Pack of 4 connectors (45°)
		3 nozzles (2mm, 3.5mm & 6.5mm dia. orifice) 2 fittings (1/4" and 1/8" NPT/BSPT) Overall length = 335mm	ļ	AL1835	Pack of 2 tees
	AL1819	22 radial connectors (length = 305mm)		AL1837	Pack of 4 nozzles (10mm diameter)
	AL1821	Pack of 4 nozzles (2mm diameter)		AL1839	Pack of 4 fittings (3/8" NPT/BSPT)
	AL1823	Pack of 4 nozzles (3.5mm diameter)		AL1841	Pack of 2 flat nozzles (55mm x 3.5mm)
	AL1825	Pack of 4 nozzles (6.5mm diameter)		AL1843	Pack of 4 fittings (1/8" NPT/BSPT)
	AL1827	Pack of 2 flat nozzles (26.5mm x 1mm)		AL1845	Pack of 4 fittings (1/4° NPT/BSPT)
	AL1829	Pack of 4 fittings (1/8" NPT/BSPT)		AL1847	Pack of 4 nozzles (2mm diameter - 9 holes)
	AL1831	Pack of 4 fittings (1/4" NPT/BSPT)			

# **Assembly Pliers** Versatile pliers ease assembly of AL360 connectors



Part No. AL6295





# SCREW-LOCK BRASS BALL COOLANT NOZZLES FOR CNC LATHES

Conventional brass ball nozzles available in a variety of orifice sizes and configurations
 Tapped balls can be plugged with setscrew (included), or used with ExtensionTubes (See page 17)

DIMEN	210M2 IN IN	CUE2 (excel	pt as noted)	
Tuno	Dout No.	Nom Dio	Orifica	Ev

	Туре	Part No.	Nom. Dia "D"	Orifice Dia "d"	Extension "L"	Pkg Qty	Configuration	
		BB11004	10 mm	.11	0	5		
		BB11007	10 mm	.16	0	5		
		BB11014	11 mm	.11	0	5		
		BB11015	11 mm	.16	0	5		
		BB11024	12 mm	.16	0	5	_	
		BB11027	12 mm	.22	0	5	D	
	щ	BB11037	14 mm	.16	0	5		
	DRILLED HOLE	BB11040	14 mm	.22	0	5		1
	DH	BB11049	15 mm	.16	0	5		
	<u> </u>	BB11052	15 mm	.22	0	5		
	BIL	BB11057	18mm	.16	0	5		
		BB11058	18mm	.22	0	5	d	
		BB11071	22 mm	.16	0	5	u—	
		BB11074	22 mm	.22	0	5		
		BB11083	1/2 inch	.16	0	5		
		BB11086	1/2 inch	.22	0	5		7
		BB11107	5/8 inch	.16	0	5		
		BB11110	5/8 inch	.22	0	5		b
		BB11001	10 mm	M6x1.0	0	5		0
		BB11016	11 mm	M5x.8	.24	5		10
	ш	BB11018	12 mm	M5x.8	.24	5	L -	H
	TAPPED HOLE	BB11031	14 mm	M6x1.0	.31	5		
		BB11043	15 mm	M6x1.0	.31	5		B
	PPI	BB11059	18mm	M6x1.0	.31	5	-++	
	TA	BB11065	22 mm	M6x1.0	.31	5		М
		BB11077	1/2 inch	M5x.8	.24	5		М
		BB11101	5/8 inch	M6x1.0	.31	5	d	M
		BB11012	10 mm	.11	.25	5	D	
	JLE	BB11017	11 mm	.16	.36	5	d d	WE SP
	HC	BB11021	12 mm	.16	.36	5		J
		BB11034	14 mm	.16	.36	5		
	5	BB11046	15 mm	.16	.36	5		
	0	BB11060	18 mm	.16	.36	5		
	Ē	BB11068	22 mm	.16	.36	5		
	ANGLED OUTLET HOLE	BB11080	1/2 inch	.16	.36	5	L→	
	A	BB11104	5/8 inch	.16	.36	5		



The upper port on this boring bar holder uses an Angled Outlet **BrassBall**, while the lower port employs a Tapped Hole **BrassBall** fitted with a Bendable **Extension Tube**.

Material: Brass

Maximum Pressure: 500 psi (33 bar) Maximum Operating Temperature: 300°F (150°C)

NE RESERVE THE RIGHT TO CHANGE SPECIFICATIONS WITHOUT NOTICE OR OBLIGATION. New metric tapped balls allow use with Extension Tubes and Spray Tips.

> Available with tapped ball to allow quick lugging!

# SCREW-LOCK COOLANT NOZZLE FOR CNC LATHES

■ An easy-to-aim replacement for screw-lock spherical coolant nozzles.

■ Rated to 150 psi (10 bar) maximum ■ Sizes available to fit almost every machine or toolholder.

■ Just install and tighten lock-screw once, then aim the stainless steel ball with the tip of your allen wrench.

■ Choose tapped ball if you need to quickly plug the orifice (set screw included) or to use with **Extension Tubes** (page 17)

or Spray Tips (page 16)



Black



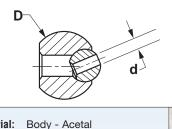


<b>DIMENSIONS IN INCHES</b>	(except as noted)
-----------------------------	-------------------

DIMENUIU		(chocht as notea)	
Part No.	Nom. Dia. "D"	Orifice Dia. "d"	Pkg Qty
BE00112	10 mm	.11	5
BE00212	10 mm	M3.5 x .6	5
BE00107	12 mm	.16	5
BE00222	12 mm	M4 x .7	5
BE00108	14 mm	.16	5
BE00232	14 mm	M4 x .7	5
BE00109	15 mm	.16	5
BE00242	15 mm	M4 x .7	5
BE02020	18 mm	.16	5
BE02032	18 mm	M5 x .8	5
BE00110	22 mm	.22	5
BE00252	22 mm	M6 x 1.0	5
BE00120	3/8 inch	.11	5
BE00262	3/8 inch	M3.5 x .6	5
BE00111	1/2 inch	.16	5
BE00272	1/2 inch	M4 x .7	5
BE02010	5/8 inch	.16	5
BE00282	5/8 inch	M4 x .7	5



BlackEyes shown in boring bar holder.



Material: Ball - Stainless Steel Max Operating Temperature: 160°F (70°C) Maximum Pressure: 150 PSI (10 bar)



BlackEve installed on quick change turning tool.

**Ordering Information**: Measure the diameter of the original ball in your machine and order the nominal diameter to suit.

тм

New metric tapped balls allow use with Extension Tubes (page 17) and Spray Tips (page 16).

# SCREW-LOCK BALL EXTENDED COOLANT NOZZLE FOR CNC LATHES

Extended ball socket provides greater range of aimability than the BlackEye (page 25) while still being relatively compact
 Ideal for tool positions where tool tip is difficult to reach with standard screw-lock ball (i.e. short tool projections)

■ Rated to 150 PSI maximum ■ Sizes available to fit almost every machine or toolholder

Choose the orifice diameter to suit your application

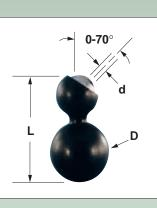
DIMENSION	S IN INCHE	<b>5</b> (except as	noted)	
Part No.	Nominal Dia. "D"	Orifice Dia. "d"	L	Pkg Qty
BUG02305	12 mm	.11	1.10	5
BUG02310	12 mm	.16	1.10	5
BUG02312	12 mm	M6 x 1.0	1.10	5
BUG02315	14 mm	.11	1.20	5
BUG02320	14 mm	.16	1.20	5
BUG02322	14 mm	M6 x 1.0	1.20	5
BUG02325	15 mm	.11	1.23	5
BUG02330	15 mm	.16	1.23	5
BUG02332	15 mm	M6 x 1.0	1.23	5
BUG02335	22 mm	.11	1.50	5
BUG02340	22 mm	.16	1.50	5
BUG02342	22 mm	M6 x 1.0	1.50	5
BUG02345	1/2 inch	.11	1.12	5
BUG02350	1/2 inch	.16	1.12	5
BUG02352	1/2 inch	M6 x 1.0	1.12	5
BUG02355	5/8 inch	.11	1.23	5
BUG02360	5/8 inch	.16	1.23	5
BUG02362	5/8 inch	M6 x 1.0	1.23	5
	-		-	

# DIMENSIONS IN INCHES (except as noted)

Material: Body: Acetal Ball: Stainless Steel Maximum Pressure:

150 PSI (10 bar)

Maximum Operating Temperature: 160° F (70° C)





BugEye shown installed on CNC turning center.

Ordering Information: Measure the diameter of the original ball in your machine and order the nominal diameter to suit.



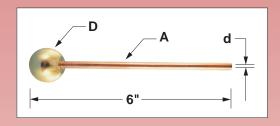
# **COPPER TUBE FOR CNC LATHES**

- Just cut the copper tube to your desired length and bend as required
- Space efficient design is ideal for tight spaces
- Ideal for machines with live tooling
- Unlimited routing possibilities
- Rated to 500 psi (33 bar)
- Sizes available to fit almost every machine or toolholder
- Choose 3/16" tubing for ease of bending or 1/4" tubing for maximum flow

#### DIMENSIONS IN INCHES (except as noted)

Part No.	Ball Dia. "D"	Tubing Size "A"	Tubing I.D. "d"	Pkg Qty
LP05500	8 mm	4 mm	2 mm	5
LP05501	9 mm	3/16"	.12	5
LP05502	10 mm	3/16"	.12	5
LP05504	11 mm	3/16"	.12	5
LP05506	12 mm	3/16"	.12	5
LP05508	12 mm	1/4"	.18	5
LP05510	14 mm	3/16"	.12	5
LP05512	14 mm	1/4"	.18	5
LP05514	15 mm	3/16"	.12	5
LP05516	15 mm	1/4"	.18	5
LP05518	18 mm	3/16"	.12	5
LP05520	18 mm	1/4"	.18	5
LP05522	22 mm	3/16"	.12	5
LP05524	22 mm	1/4"	.18	5
LP05526	3/8 inch	3/16"	.12	5
LP05530	1/2 inch	3/16"	.12	5
LP05532	1/2 inch	1/4"	.18	5
LP05534	5/8 inch	3/16"	.12	5
LP05536	5/8 inch	1/4"	.18	5

Material: Ball - Brass • Tube - Copper • Solder - Lead Free Maximum Operating Temperature: 300°F (150°C) Maximum Pressure: 500 PSI (33 bar)





LolliPop nozzle shown installed in lathe turret.

#### **Ordering Information**

Measure the diameter of the original ball in your machine and order the nominal diameter to suit (specify desired tubing size).



# **Twinpop**<sup>m</sup>


SCREW-LOCK BALL COOLANT NOZZLE WITH **TWO** COPPER TUBES

Double tubes allow coolant to be directed above AND below the tool, using only one port.

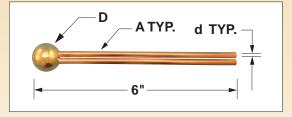
### DIMENSIONS IN INCHES (except as noted)

Part No.	Ball Dia. "D"	Tubing Size "A"	Tubing I.D. "d"	Pkg Qty
TP05805	1/2 inch	3/16"	.12	5
TP05810	5/8 inch	3/16"	.12	5
TP05815	12mm	3/16"	.12	5
TP05820	14mm	3/16"	.12	5
TP05825	15mm	3/16"	.12	5
TP05827	18mm	3/16"	.12	5
TP05830	22mm	3/16"	.12	5

Material: Ball - Brass • Tube - Copper • Solder - Lead Free Maximum Operating Temperature: 300°F (150°C) Maximum Pressure: 500 psi (33 bar)



TwinPop nozzle shown installed in lathe turret.



#### **Ordering Information**

Measure the diameter of the original ball in your machine and order the nominal diameter to suit.

Now available in Brass or Acetal

# SCREW-LOCK BALLS THAT ADAPT YOUR FAVORITE HOSES AND NOZZLES TO FIT YOUR CNC LATHE

Odd<sub>Ball</sub>"

Allows Loc-Line\*, Snap-Loc\*\* and 1/8 NPT/BSPT fittings to be used on CNC lathes that employ screw-lock balls.

- Sizes available to fit almost every machine or toolholder
- Choose acetal material for low pressures up to 150 psi (10 bar) †

■ Choose brass material for higher pressures up to 500 psi (33 bar) †

1	DIME	NSIONS	IN INCHES	(except as r	noted)			TYPE 1 - Fits 1/4" LOC-LINE* TYPE 2 - Fits 1/4" SN	AP-LOC**
	Mtl	Part No.	Nom. Dia. "D"	Adaptor Type	Through hole	Length "L"	Pkg. Qty.	D D	
		OB06501	10 mm	1	.25 dia.	.63	5		7
		OB06502	12 mm	1	.25 dia.	.67	5		7
		OB06504	12 mm	2	.25 dia.	.76	5		
		OB06506	12 mm	4	.25 dia.	.91	5	← L → ← L —	•
		OB06508	14 mm	1	.25 dia.	.76	5		1
		OB06510	14 mm	2	.25 dia.	.84	5		
		OB06512	14 mm	3	.25 dia.	.38	5	TYPE 3 - Fits 1/8 NPT/BSPT TYPE 4 - Fits 1/8 N	
	4	OB06514	15 mm	1	.25 dia.	.81	5		1/0351
	F	OB06516	15 mm	2	.25 dia.	.89	5	.n 🖌 D 🚃	
	ш	OB06518	15 mm	3	.25 dia.	.43	5		
	C	OB06526	22 mm	1	.25 dia.	1.12	5		-+
	4	OB06528	22 mm	2	.25 dia.	1.20	5		
		OB06530	22 mm	3	.25 dia.	.74	5		77
		OB06532	1/2 inch	1	.25 dia.	.71	5	<b>₹</b> ↓	
		OB06534	1/2 inch	2	.25 dia.	.79	5		
		OB06536	1/2 inch	4	.25 dia.	.94	5		
		OB06538	5/8 inch	1	.25 dia.	.87	5	Maximum Pressure: Acetal: 150 PSI (10 bar)†	
		OB06540	5/8 inch	2	.25 dia.	.95	5		
		OB06542	5/8 inch	3	.25 dia.	.47	5	<b>Brass:</b> 500 PSI (33 bar)†	
		OB06601	10mm	1	.25 dia.	.64	5	Maximum Operating Temperature: Acetal: 160°F (70°C)	
		OB06602	12mm	1	.25 dia.	.67	5	Brass: 300°F (150°C)	
		OB06606	12mm	4	7/32 hex	.90	5		
		OB06608	14mm	1	.25 dia.	.77	5		(0)
	S	OB06612	14mm	3	7/32 hex	.39	5		0
	S	OB06614	15mm	1	.25 dia.	.81	5		
	A	OB06618	15mm	3	7/32 hex	.45	5		
	<b>~</b>	OB06626	22mm	1	.25 dia.	1.15	5		
	8	OB06630	22mm	3	7/32 hex	.77	5		
		OB06632	1/2 inch	1	.25 dia.	.71	5		
		OB06636	1/2 inch	4	7/32 hex	.94	5	TYPE 1 <b>OddBall</b> TYPE 2 <b>OddBall</b> attached TYPE 3 <b>Odd</b>	Ball thread-
		OB06638	5/8 inch	1	.25 dia.	.87	5		8 NPT/BSPT
		OB06642	5/8 inch	3	7/32 hex	.49	5		retJet.

Ordering Information: Measure the diameter of the original ball in your machine and order the nominal diameter that suits your favorite nozzle system.

\* LOC-LINE IS A TRADEMARK OF LOCKWOOD PRODUCTS INC. \*\* SNAP-LOC IS A TRADEMARK OF CEDARBURG INDUSTRIES  $\dagger$  DO NOT EXCEED MAXIMUM PRESSURE RATING OF MATING HOSE SYSTEM

WE RESERVE THE RIGHT TO CHANGE SPECIFICATIONS WITHOUT NOTICE OR OBLIGATION.



# PRESS-IN COOLANT NOZZLE

■ Just drill and ream a hole, press in a **JiffyJet**, and you've got an easily aimable coolant nozzle! ■ Ideal for special tooling, VDI holders, CNC lathe tooling, screw machines, etc. ■ Rated to 150 psi (10 bar) maximum ■ ±35° of adjustment either side of centerline



**1** Drill coolant passage, leaving reaming allowance.

**DIMENSIONS IN INCHES (except as noted)** 



2 Ream hole to nominal size -0 +.002."

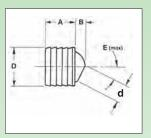


3 Press in **JiffyJet** until body is flush.



Cutaway view showing JiffyJet installed.

_												
Part No.	Nom. Dia. "D"	A	В	Orifice Dia."d"	E(degrees)	Prepared Hole Dia.	Pkg Qty					
JJ07050	1/4 inch	.190	.05	.08	35°	.250/.2515	5					
JJ00103	5/16 inch	.250	.06	.11	35°	.3125/.3145	5					
JJ00104	3/8 inch	.312	.08	.16	35°	.375/.377	5					
JJ00105	7/16 inch	.360	.10	.16	35°	.4375/.4395	5					
JJ00106	9/16 inch	.437	.13	.22	35°	.5625/.5645	5					
JJ00118	5/8 inch	.437	.13	.22	35°	.625/.627	5					
JJ07160	6 mm	.190	.05	.06	35°	.2362/.2377	5					
JJ07150	6 mm	.190	.05	.08	35°	.2362/.2377	5					
JJ00119	8 mm	.250	.06	.11	35°	.315/.317	5					
JJ00113	10 mm	.312	.08	.16	35°	.3937/.3957	5					
JJ00114	12 mm	.360	.10	.16	35°	.4724/.4744	5					
JJ00115	14 mm	.437	.13	.22	35°	.551/.553	5					
JJ00116	15 mm	.437	.13	.22	35°	.5906/.5926	5					
	– Plea	ase conta	act us fo	or availability of other	r sizes or for spe	ecial orders –						



Material: Body - Acetal Ball - Stainless Steel

**Max Operating** Temperature: 160°F (70°C)

Maximum Pressure: 150 PSI (10 bar)

CONTAC US FOR CUSTON

ORDERS

NEW COLORS NOW AVAILABLE



# PRESS-IN COOLANT NOZZLE WITH TAPPED HO

Screw

■ Just drill and ream a hole, press in a **ScrewBall**, and you've got an easily aimable coolant nozzle

- Threaded hole can be fitted with an **ExtensionTube** (page 17), **SprayTip** (page 16), or
- plugged with a setscrew (not included)  $= \pm 35$  degrees of adjustment either side of centerline
  - Ideal for quick change toolholders with multiple ports Rated to 150 PSI (10 bar) max

Choose Black or White body color for best economy

Part No.	Nominal Dia "D"	Body Color	"A"	Thread "B"	"C"	Prepared Hole Tolerance	Pkg Qty	Configuration
SB09505	8 mm	White	6	M3.5x.6	1.5	H9	5	
SB09506	8 mm	Black	6	M3.5x.6	1.5	H9	5	
SB09507	8 mm	Blue	6	M3.5x.6	1.5	H9	5	
SB09508	8 mm	Yellow	6	M3.5x.6	1.5	H9	5	
SB09509	8 mm	Orange	6	M3.5x.6	1.5	H9	5	
SB09510	10 mm	White	7	M4x.7	2.0	H9	5	
SB09511	10 mm	Black	7	M4x.7	2.0	H9	5	A → C <
SB09512	10 mm	Blue	7	M4x.7	2.0	H9	5	
SB09513	10 mm	Yellow	7	M4x.7	2.0	H9	5	
SB09514	10 mm	Orange	7	M4x.7	2.0	H9	5	D
SB09520	12 mm	White	8	M5x.8	2.5	H9	5	
SB09521	12 mm	Black	8	M5x.8	2.5	H9	5	
SB09522	12 mm	Blue	8	M5x.8	2.5	H9	5	
SB09523	12 mm	Yellow	8	M5x.8	2.5	H9	5	
SB09524	12 mm	Orange	8	M5x.8	2.5	H9	5	
SB09530	14 mm	White	10	M6x1.0	3.0	H9	5	
SB09531	14 mm	Black	10	M6x1.0	3.0	H9	5	
SB09540	15 mm	Black	6	M6x1.0	3.0	H9	5	
SB09550	16 mm	Black	10	M8x1.25	3.0	H9	5	

### **DIMENSIONS IN MILLIMETERS**

Material: Body: Acetal Ball: Stainless Steel Maximum Operating Temperature: 160°F (70°C)

Maximum Pressure: 150 PSI (10 bar)

WE RESERVE THE RIGHT TO CHANGE SPECIFICATIONS WITHOUT NOTICE OR OBLIGATION.

SOLUTION



# HIGH PRESSURE, PRESS-FIT PORT ADAPTORS

Converts low pressure ScrewBall type ports to high pressure fixed, threaded ports

#### DIMENSIONS IN MILLIMETERS (except as noted)

**DIMENSIONS IN INCHES** 

DIMENTONO		e (enteept de met	04)			
Part No.	Nominal Dia "D"*	Thread "B"	Length "A"	C	Pkg Qty	Configuration
PP24086	8mm	M6x1	6.0	0	5	
PP24106	10mm	M6x1	6.0	0	5	→ A   ←
PP24126	12mm	M6x1	6.0	0	5	→ <u></u> ← C
PP24121	12mm	1/8 NPT/BSPT	6.0	0	5	
PP24146	14mm	M6x1	7.1	1.0	5	
PP24141	14mm	1/8 NPT/BSPT	6.0	0	5	
PP24156	15mm	M6x1	7.1	1.0	5	
PP24151	15mm	1/8 NPT/BSPT	6.0	0	5	
PP24166	16mm	M6x1	7.1	1.0	5	
PP24161	16mm	1/8 NPT/BSPT	6.0	0	5	

PROBLEM

Original equipment **ScrewBall**-type nozzles often can't reach the cutting tool, and can move out of position or blow out under high pressure **PrestoPorts** are easy to install and provide many options for routing high pressure coolant to the cutting tool (shown here with **Extension Tubes** - see page 17)



Material: Brass Maximum Pressure: 1500 PSI (100 bar) Maximum Operating Temperature: 300°F (150°C) \*Hole Tolerance: H9

# Back to Table of Contents



■ Ideal for horizontal and vertical machining centers ■ Stops drain-down of coolant lines between tool changes

Eliminates delay of coolant flow, preventing dry cutting

Part No.	Configuration	Pkg Qty
CV19005		1
CV19010	- 1.80" → 1/4" NPT_ Female both ends 11/16" HEX	1
CV19015	3/8" NPT 2.25" Female both ends7/8" HEX	1




 QPM Check Valves dramatically speed up coolant response time in this machining center application.
 Material: Brass Cracking Pressure: 1 psi (.07 bar) Maximum Pressure: 500 psi (33 bar)
 Maximum Operating Temperature: 160°F (70°C) Recommended Coolant Filtration: 100 microns

NOTE: Use *DualFit* nipples (page15) to adapt to BSPT ports



■ Ideal for adding multiple nozzles on horizontal and vertical machining centers.





**QPM Manifolds** enable 6 **SwivelMax** nozzles (see page 20) to be used in this face milling operation.

Maximum Pressure: 500 psi (33 bar) Maximum Operating Temperature: 160°F (70°C)




Compact design is ideal for a wide variety of machining applications.
 Use with water-based coolants, oil or air (also vacuum applications)
 Corrosion resistant chrome-plated brass
 Teflon Seals
 Rated to 250 psi (16 bar) max

DIMENSIONS		• (except as i	ioted)						
Part No.	Pipe Thread	L	N	Н	"B" Hex	Flow Dia "d"	Handle Color	Pkg Qty	Configuration
BV19401 BV19402 BV19403	1/8 NPTF 1/4 NPTF 3/8 NPTF	1.45 1.70 1.89	.86 .86 .92	.74 .74 .74	14mm 14mm 18mm	.21 .21 .31	Blue Blue Blue	2 2 2	
BV19411 BV19412 BV19413	1/8 BSPT 1/4 BSPT 3/8 BSPT	1.42 1.70 1.81	.86 .86 .92	.74 .74 .74	14mm 14mm 18mm	.21 .21 .31	Red Red Red	2 2 2	Male Pipe Thread L Female Pipe Thread

DIMENSIONS IN INCHES (except as noted)

Material: Body: Chrome-plated Brass Seals: Teflon Max Pressure: 250 psi (16 bar)

Maximum OperatingTemperature: 175°F (80°C)



# **FLEXIBLE FOAM DISK** FOR PLUGGING LATHE CHUCK THROUGH-HOLES

• Keeps swarf and coolant from accumulating in the spindle bore • Reduces vibration

Reduces wear on chuck and spindle Improves roundness and concentricity

Fire retarded for safety

#### DIMENSIONS IN MILLIMETERS

Part No.	Nominal Size (Free Dia.)	Best Fitting Chuck Bore	Min. Bore	Max. Bore	Pkg Qty
CP12035	35 mm	33 mm (KITIGAWA B205, BT205)	30 mm	34 mm	2
CP12048	48 mm	45 mm (KITIGAWA B206, BT206)	42 mm	47 mm	2
CP12055	55 mm	52 mm (KITIGAWA B208, BT208, BB206)	49 mm	54 mm	2
CP12070	70 mm	66 mm (KITIGAWA BB208)	62 mm	68 mm	2
CP12080	80 mm	75 mm (KITIGAWA B210, BT210)	72 mm	78 mm	2
CP12086	86 mm	81 mm (KITIGAWA BB210)	76 mm	83 mm	2
CP12097	97 mm	<b>91 mm</b> (KITIGAWA B212, BT212)	87 mm	94 mm	2
CP12107	107 mm	<b>100 mm</b> (KITIGAWA B215)	97 mm	104 mm	2
CP12113	113 mm	106 mm (KITIGAWA BB212)	100 mm	109 mm	2

Material: Flame-resistant neoprene foam

#### **Ordering Information**

Measure your chuck bore and order the nominal diameter to suit. (Your chuck bore must be between the max. and min. bore sizes). Contact us for custom sizes





ChuckPucks install easily. Just squeeze them into the chuck hole.



# PLUGS FOR BORING BAR HOLDERS

■ Prevents chip accumulation in empty boring bar holders ■ Prevents loss of clamping screws Prolongs toolholder life

DIME	DIMENSIONS IN INCHES (except as noted)										
Part N	lo.	Nominal Dia "D"	Length "L"	Diameter "A"	Width "B"	Pkg Qty					
BP20	100	1 inch	2.75	1.44	.25	1					
BP20	125	1¼ inch	2.75	1.69	.25	1					
BP20	150	11/2 inch	2.75	1.94	.25	1					
BP20	200	2 inch	2.75	2.44	.25	1					
BP20	025	25 mm	2.75	1.44	.25	1					
BP20	032	32 mm	2.75	1.69	.25	1					
BP20	040	40 mm	2.75	1.94	.25	1					
BP20	050	50 mm	2.75	2.44	.25	1					
2 Flats											

В



BorePlugs prevent swarf accumulation and associated damage in non-active boring bar holders.

Material: Aluminum (Hardcoat Anodized)

# Visit us on the web: www.qpmproducts.com



# **QPM Products** is **Your** Coolant Nozzle Specialist

We manufacture coolant nozzles for use on CNC Lathes, Machining Centers, Grinders, Screw Machines, Manual Mills and assorted production equipment. Starting in 1996 with our original **TurretJet** nozzle, we now offer a wide variety of coolant nozzles and related accessories engineered to improve your production processes. We are continually listening to and working with customers to find solutions to their coolant delivery problems. We supply a variety of spherical-element coolant nozzles to many Original Equipment Tooling & Machine Tool Builders World-Wide. If you build special purpose tooling, transfer machines, screw machines, VDI tools, live lathe tooling, dedicated production equipment, CNC machine tools or other equipment or machines, you may be able to incorporate one of our standard nozzles into your designs, or let us engineer a nozzle that suits your specific application.

# We aim to please!

# **Look Inside For Your Coolant Nozzle Solution**

**ORDERING INFORMATION:** 

QPM coolant nozzles are sold through finer industrial supply companies worldwide. Call toll-free: 800-711-9933 in Canada and USA or direct: 250-549-2320 for the name and number of a distributor in your area. Our hours are 7:00am - 4:30pm, Pacific time, Monday through Friday.

# Thank-you for Your Support & Business!

Distributed by:

**QPM Products** Corporation Unit #2-740 Fairweather Road Vernon, BC Canada V1T 8T9

